Special Events

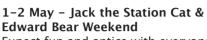


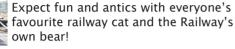
25-28 March - Easter

Easter Monday with an Easter Egg Hunt on Easter Sunday.



10 April - Teddy Bears Picnic NEW FOR 2016 Children with a teddy bear and adult travel free - bring a picnic!







12 June - Community Weekend Find out more about what's going on in

our community with our showcase of local community groups and charities.



2-3 July - Steam & Beer Weekend Steam trains, real ales, ciders, food, live music (Saturday) and entertainment (Sunday) all you could possibly want! Trains from 11am until late on Saturday and 11am-5pm on Sunday.



16 July - Art in the Park

A special train service will operate, calling at our pop-up station in Milton Creek Country Park (special fares apply).



28-29 August - Ivor the Engine Weekend

Everyone's favourite little Welsh engine returns to Kemsley Down for some bank holiday live action fun.



24-25 September - End of Season Gala Weekend

Let's play trains over the last weekend of the season. Trains will be running into the night on the Saturday to re-enact the 24/7 service of the original Bowaters Railwav.



Santa Specials

A great Christmas treat – come and meet Santa at Kemslev Down! Special fares apply - children under 14 receive a gift from Santa whilst everyone else gets seasonal refreshments. Booking essential.

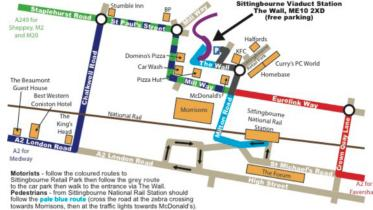
Finding the Railway

Bv Road

Four days of steam from Good Friday until From the M2 (15) or M20 (17), follow A249 towards Sheerness and take the second Sittingbourne exit, at Bobbing, then follow signs for B2006 and Town Centre. At B2006 Mill Way roundabout you will have Milton Regis Viaduct in front of you, turn right and follow the brown heritage signs to Sittingbourne Viaduct station (within Sittingbourne Retail Park).

Please note that Milton Regis (Asda) Halt remains closed until further notice, due to vandalism.

There is no road access to Kemsley Down station, however, there is pedestrian access to/from the Saxon Shore Way footpath (except during Steam & Beer and Santa Specials).



By Rail - National Rail Enquiries: 03457 484950

Sittingbourne National Rail station is well served by classic and High Speed services operated by Southeastern from London Victoria, St. Pancras International, the Medway Towns, Kent Coast and Sheerness. Sittingbourne Viaduct station is just a few minutes walk away, within Sittingbourne Retail Park.

By Bus - Traveline Bus Enquiries: 0871 2002233

Local buses serve Sittingbourne National Rail station and the Forum Shopping Centre. Sittingbourne Viaduct station is a short walk from these locations.

SKLR Passenger Information: 01795 424899

Please check www.sklr.net or email info@sklr.net before you travel.

Published by the Sittingbourne & Kemsley Light Railway Ltd., PO Box 300, Sittingbourne, Kent, ME10 2DZ.

Tickets are issued subject to our current conditions, available from the booking office. The SKLR reserves the right to refuse admission or membership. We will try to run to the timetable, on the days shown and use steam locomotives but reserve the right to change these for operational reasons, without notice. "Sittingbourne's Steam Railway" is a trading style of the Sittingbourne & Kemsley Light Railway Ltd.

©2016 Sittingbourne & Kemsley Light Railway Ltd. Printed by Cliffe Enterprise Print Partnership

Sittingbourne's Steam Railway 2016 Timetable





www.sklr.net 01795 424899

Registered charity no. 1057079

| MARCH | | | | | | | | |
|-------|----|----|----|----|----|----|--|--|
| М | Tu | W | Th | F | Sa | Su | | |
| | 1 | 2 | 3 | 4 | 5 | 6 | | |
| 7 | 8 | 9 | 10 | 11 | 12 | 13 | | |
| 14 | 15 | 16 | 17 | 18 | 19 | 20 | | |
| 21 | 22 | 23 | 24 | 25 | 26 | 27 | | |
| 28 | 29 | 30 | 31 | | | | | |

APRIL

M Tu W Th F Sa Su

MAY M Tu W Th F Sa Su

17 18 19 20 21

JUNE

M Tu W Th F Sa Su

23 24 25 26 27

8 9

14 | 15 | 16

28|29|30

2

8 9

6 12 13 14 15

128

4

17 18

|22|23|24|25|26

13 14 15 16

From arriving at Sittingbourne Viaduct station and its Marvellous Mural through to the trip over the century-old, kilometre-long, Milton Regis Viaduct and through Milton Creek Country Park to the active paper mill at Kemslev Down, a journey on Sittingbourne's Steam Railway is quite unique!

The Railway operates over the southern half of the former paper mill industrial railway system using original steam locomotives and rolling stock.

The narrow (2ft 6in) gauge steam locomotives Leader, Melior and Superb will take turns to operate trains throughout the season.

The journey takes 15 minutes in both directions. Kemsley Down is the main base for the Railway and here Amazon and Android app stores - just search for you will find the engine shed, sidings, small exhibits

museum. Footplate Café, shop, picnic areas and award winning wildlife garden. Feel free to stay for a while and catch a later train home to enjoy the facilities.

We aim to be an affordable, family-friendly day out that also caters for railway enthusiasts, local and industrial historians.

The Railway is run entirely by volunteers and we are always looking for more help, not just with the operation of the Railway but also the maintenance and upkeep of the entire two-mile site.

Please check our website (www.sklr.net) for weekly updates and information. We also have a Facebook Group and an app which is available from the Apple. 'Sittingbourne' and it will appear in the list.

| | JULY | | | | | | | |
|----|-------------------|----|----|----|----|----|--|--|
| М | M Tu W Th F Sa Su | | | | | | | |
| | | | | 1 | 2 | 3 | | |
| 4 | 5 | 6 | 7 | 8 | 9 | 10 | | |
| 11 | 12 | 13 | 14 | 15 | 16 | 17 | | |
| 18 | 19 | 20 | 21 | 22 | 23 | 24 | | |
| 25 | 26 | 27 | 28 | 29 | 30 | 31 | | |

| AUGUST | | | | | | | |
|--------|----|----|----|----|----|----|--|
| М | Tu | W | Th | F | Sa | Su | |
| 1 | 2 | 3 | 4 | 5 | 6 | 7 | |
| 8 | | | 11 | | | | |
| 15 | 16 | 17 | 18 | 19 | 20 | 21 | |
| 22 | 23 | 24 | 25 | 26 | 27 | 28 | |
| 29 | 30 | 31 | | | | | |
| | | | | | | | |

| SEPTEMBER | | | | | | | |
|-------------------|------------|----------------------|-----------------------------------|---|--------------------|--|--|
| M Tu W Th F Sa Su | | | | | | | |
| | | 1 | 2 | 3 | 4 | | |
| 6 | 7 | 8 | 9 | 10 | 11 | | |
| 13 | 14 | 15 | 16 | 17 | 18 | | |
| 20 | 21 | 22 | 23 | 24 | 25 | | |
| 27 | 28 | 29 | 30 | | | | |
| | Tu 6 13 20 | Tu W 6 7 13 14 20 21 | Tu W Th 1 6 7 8 13 14 15 20 21 22 | Tu W Th F 6 7 8 9 13 14 15 16 20 21 22 23 | Tu W Th F Sa 1 2 3 | | |

| DECEMBER | | | | | | | |
|----------|----|----|----|----|----|----|--|
| М | Tu | W | Th | F | Sa | Su | |
| | | | 1 | 2 | 3 | 4 | |
| 5 | 6 | 7 | 8 | 9 | 10 | 11 | |
| 12 | 13 | 14 | 15 | 16 | 17 | 18 | |
| | 20 | | | | | | |
| 26 | 27 | 28 | 29 | 30 | 31 | | |

| In 2015, this beautiful mural was painted on the wall of the aptly named road 'The Wall', this | |
|---|--------|
| heralds your arrival at Sittingbourne Viaduct station and deplats a number of local scenes including Thames barges, | TANK T |
| Sittingbourne Paper Mill and of course the Railway. It was painted by Marvellous Murals and funded by the John Jordan Bequest | 6 |
| thanks to the Sittingbourne Society. An anti-graffiti coating has been added thanks to Swale Borough Council. Below is a panaromic view of the mural. | |
| m-4pm Normal Timetable: 1-4pm | Fares |
| | Adult |

| Times at: | 11am | -4pm | Normal Timetable: 1–4pm | | | |
|-----------------------------|-------|---------|-------------------------|-------|---------|-------|
| Sittingbourne Viaduct | 11:00 | 12:00 | 13:00 | 14:00 | 15:00 | 16:00 |
| Kemsley Down | 11:15 | 12:15 | 13:15 | 14:15 | 15:15 | 16:15 |
| Kemsley Down | 11:35 | 12:35 | 13:35 | 14:35 | 15:35 | 16:45 |
| Sittingbourne Viaduct | 11:50 | 12:50 | 13:50 | 14:50 | 15:50 | 17:00 |
| See website for details of: | Speci | al Time | table | San | ta Spec | ials |



Jack the Station Cat appears thanks to Alan Cliff, Ivor the Engine appears thanks to Small Films Ltd., Peter Firmin & Coolabi and our Captain Jack Sparrow lookalike is Terry Austin www.thelosttreasure.co.uk

| Fares | Single | Return | Rover |
|------------|--------|--------|--------|
| Adult | £4.00 | £7.00 | £10.00 |
| Concession | £3.00 | £5.00 | £8.00 |
| Child | £2.50 | £3.00 | £6.00 |
| Family | - | £19.00 | - |
| | | | |

Special fares apply for Steam & Beer, Art in the Park and Santa Specials events

Visit our website for details of Footplate Experience days, membership and much more - www.sklr.net